PYROVIEW 320N



Infrared camera for high-temperature measurement from 300 °C to 1200 °C



- ✓ Precise non-contact temperature measurement with one extremely wide temperature range: 300 °C to 1200 °C
- ✓ High-dynamic InGaAs array with 320 × 256 pixels
- ✓ Spectral range 1.4 µm to 1.6 µm
- ✓ Numerous optics with motor focus
- ✓ Gigabit Ethernet interface (1 GBit/s)
- ✓ Measurement frequency 100 frames per second
- \checkmark Large dynamic range and 16-Bit analog digital converter
- ✓ Camera in small housing "compact+" (IP54) or industry protection housing "protection" (IP65)
- ✓ Integration in customized system solutions including hard- and software adjustment

Overview

Whether in quality control, process monitoring or process automation in metal and ceramic industry — the high-resolution infrared camera PYROVIEW 320N measures temperatures without contact exactly and reliably. To minimize physically caused temperature measurement errors resulting from emissivity inaccuracies the camera works at a short wavelength range from 1.4 $\,\mu m$ to 1.6 $\,\mu m$. Also in very fast processes or at temperature changes the data acquisition happens in real-time.


In stationary industrial continuous operation measurement data is recorded flexibly with high thermal and spatial resolution on fixed or moving measurement objects. In this way production processes are monitored and controlled efficiently. Therefore the Gigabit Ethernet interface guarantees a data acquisition without loss and with no appreciable time delay up to 100 images per second.

Numerous motor focus infrared lenses, including wide angle and telephoto lenses, provide a flexible adjustment to different measurement object sizes at different measurement distances.

The infrared camera is either built in a small aluminium housing "compact+" or in a stainless steel industry protection housing "protection" that has an air purge unit and watercooling by default.

The camera observes the production in stand-alone operation without any connected computer via two galvanically isolated digital inputs and outputs. All process parameters of the standalone version are programmed once on location via PC connection

The modular Windows software PYROSOFT of the camera can be adjusted and extended to process-related requirements. The free software PYROSOFT Compact is delivered with every PYROVIEW infrared camera.

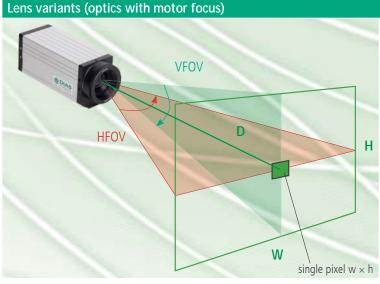


Made by DIAS Infrared

DIAS Infrared headquartered in Dresden (Germany) develops and manufactures high-quality precision devices as well as system solutions for non-contact temperature measurement. Challenging projects are a welcoming motivation for us. The customers appreciate the robust make, outstanding accuracy, superb reliability and the high service standard of our equipment technology.



Device type	320N compact+	320N protection			
Spectral range ¹	1.4 μm to 1.6 μm				
Temperature ranges ¹	300 °C to 1200 °C (one continuous temperature range)				
NETD ^{2,3}	< 1 K (350 °C, 100 Hz)				
Aperature angle ^{1,4} (HFOV \times VFOV)	$24^{\circ} \times 19^{\circ}$, optional: $56^{\circ} \times 46^{\circ}$, $34^{\circ} \times 28^{\circ}$, $12^{\circ} \times 10^{\circ}$ (optics with motor focus)				
Sensor	high-dynamic InGaAs array (320 $ imes$ 256 pixels)				
Measurement uncertainty ³	2 % of measured value °C (object temperature < 1100 °C) 5				
Measurement frequency	internal 100 Hz, selectable: 100 Hz, 50 Hz, 25 Hz,				
Response time	internal 20 ms , selectable: 2/measurement frequency				
Interfaces	Gigabit-Ethernet (real-time, 100 Hz), galvanically isolated digital inputs (trigger) and digital outputs (alarm)				
Connectors	round plug connector HR10A (12 pin, power supply, digital inputs and outputs), round plug connector M12A (Ethernet)	round plug connector M23 (16 pin, power supply, digital inputs and outputs), round plug connector M12A (Ethernet)			
Power supply	12 V to 36 V DC, typical 10 VA				
Weight	approx. 1.6 kg	approx. 4.2 kg			
Housing	aluminium compact housing IP54, 65 mm (L) \times 160 mm (W) \times 79 mm (H), without lens and connectors, optional with weather protection housing with pan-tilt-unit	industry protection housing IP65, stainless steel, with air purge and water cooling, diameter 110 mm, length 280 mm (without mechanical mounting and connectors), 6 bar max. water pressure, 2 bar max. air pressure, protection window			
Operating temperature of the camera	0 °C to 50 °C	0 °C to 50 °C (without water cooling), -25 °C to 150 °C (with water cooling)			
Storage conditions	−20 °C to 70 °C, max. 95 % rel. humidity				
Software	control and imaging software PYROSOFT for Windows ®, customized modifications on request				
Scope of delivery	infrared camera PYROVIEW 320N, calibration certificate, manual, software PYROSOFT Compact				



ı	HFOV × VFOV	D [m]	W [m]	H [m]	w [mm]	h [mm]
	IFOV					
	24° × 19°	1	0.43	0.33	1.3	1.3
		3	1.28	1.00	4.0	4.0
	1.3 mrad	10	4.25	3.35	13.3	13.3
	56° × 46°	1	1.06	0.85	3.3	3.3
		3	3.19	2.55	10.0	10.0
	3.0 mrad	10	10.63	8.49	33	33
	34° × 28°	1	0.61	0.50	1.9	1.9
		3	1.83	1.50	5.7	5.7
	1.9 mrad	10	6.11	4.99	19.1	19.1
	12° × 10°	1	0.21	0.17	0.7	0.7
		3	0.63	0.52	2.0	2.0
	0.7 mrad	10	2.10	1.75	6.6	6.6

HFOV ... Horizontal Field Of View (horizontal aperature angle)

VFOV ... Vertical Field Of View (vertical aperature angle)

IFOV ... Instantaneous Field Of View (spatial resolution)

... Measurement distance

W...Image width

H ... Image height

w ... Pixel width

h ... Pixel height

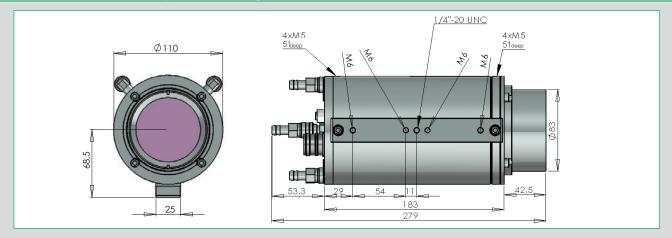
PYROVIEW 320N



Infrared camera for high-temperature measurement from 300 °C to 1200 °C

Dimensional drawings Dimensions: PYROVIEW 320N in compact + housing 175.3 150 2x1/4"-20UNC; 8fief 4xM4; 8deep 1x1/4"-20UNC; 16deep 2xM6; 16deep

Dimensions: PYROVIEW 320N in protection housing



Connectors



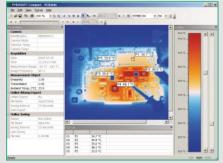
Accessories ¹	Part number
Ethernet cable (8 pin) M12-RJ45/Cross/5 m	2301A32005
Connection set for Ethernet interface 8 pin for compact+ housing	2301A04101
Mounting set for compact+ housing	1402A16901
¹ More accessories available.	

PYROSOFT



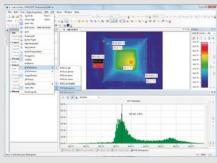
Powerful online and offline software for DIAS infrared cameras

PYROSOFT Compact



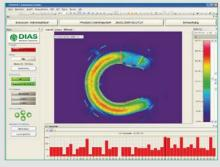
- Online data acquisition of one DIAS infrared camera
- Open and edit archived measured data and sequences
- Bitmap and video export
- Online data storage and online bitmap export
- Definition of regions of interests (ROI): points, lines and rectangle
- Generating of reports in Microsoft® Word format by integrated report function
- Context-sensitive help system (F1 key)
- Included in the scope of delivery of every PYROVIEW infrared camera

PYROSOFT Professional



- Online data acquisition Analyze, store and export data in real-time
- Open and edit archived measured data and sequences
- Multi document structure for several documents
- Bitmap, video and text export
- Definition of regions of interests (ROI) and values of interests (VOI) with alarm calculation, histogram and trend chart
- Numerous interface possibilities for processes (PROFIBUS, PROFINET, WAGO, TCP-Socket, Text IO)
- Reporting function, context-sensitive help system (F1 key)
- PYROSOFT Professional IO offers optionally a bidirectional data interface via PROFIBUS, PROFINET, WAGO, MODBUS, OPC, TCP Socket to process control systems, controllers and other applications

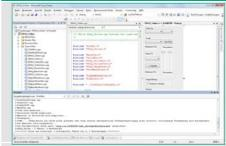
PYROSOFT Automation



DIAS has developed the software PYROSOFT Automation for the integration of infrared cameras in automation processes.

- Comfortable product management with free definable document templates
- Product choice and release control can be made manually or automatically
- Different user levels for operator, tool setter and administrator
- Functionality of PYROSOFT Professional for administrators
- Automatic logging of system messages, measured data and alarms
- Easy to use and configurable user interface for application in fabrication
- Learning functions for automatic adjustment of alarm threshold
- Offline viewer for belated data analysis
- Bidirectional data interface via PROFIBUS, PROFINET, WAGO, MODBUS, OPC,
 TCP Socket to process control systems, controllers and other applications

PYROSOFT DAQ



For users who want to make an integration into their software environment by themselves, we offer an own online and offline DLL interface for DIAS infrared cameras.

- API (DLL) for direct data access under Windows®
- Support for DIAS IRDX file format
- Setting of data acquisition parameters and object properties
- Query of temperature values and camera information
- Functions for displaying of images and palettes as bitmap
- Online and offline function

More software packages are available, for example:

PYROSOFT MultiCam (process software for monitoring up to 8 cameras), PYROSOFT CamZone (software for programming a stand-alone camera), application specific software like PYROSOFT FDS for DIAS fire detection systems.



We are certified for many years according to ISO 9001 Phone: +49 351 896 74-0 Fax: +49 351 896 74-99 E-Mail: info@dias-infrared.de Internet: www.dias-infrared.com DIAS Infrared GmbH Pforzheimer Straße 21 01189 Dresden Germany